

# Understanding your Utility Bill with Community Solar

#### **Overview**

Every month, solar power is generated by the project connected to your solar subscription. The amount of solar energy produced directly results in discounts to your monthly electricity bill. This document explains how community solar interacts with your bill.

## **Before We Begin**

To better understand your bill, it helps to understand how electricity consumption is measured and the charges based on that consumption.


#### 1. How Electricity Consumption is Measured

Every time you turn on a light bulb or plug in a device in your home, you are consuming electricity. The rate of power a device uses when it is turned on (or plugged in) is measured in watts(W) or kilowatts(kW). 1000 W = 1 kW. The rate of power a device consumes over time is measured in kilowatt-hours (kWh).



A single 100W light bulb that stays on for 10 hours is equal to 1 kWh.

If it stays on for 20 hours, it will use 2 kWh.



A washing machine that uses 1000W or 1 kW of power and stays on for a 1-hour cycle will consume **1 kWh** of energy.

#### 2. How Your Bill Relates to Electricity Consumption

Your utility bill depends on a number of factors, including your electricity rate plan (examples include time of use (TOU) rate, fixed rate, or tiered rate), along with fees, taxes, and adjustments specific to your utility company and geographical location. Look at your electricity bill to see a breakdown of your electricity costs.

#### Your Utility Bill + Community Solar

The following section will help you understand your bill as it exists now and changes that will be added once you sign up for community solar. Use the sample bill provided by your utility company to help follow along.

1

## **Sections of Utility Bill** (*View full bill sample on pages 3–5*)

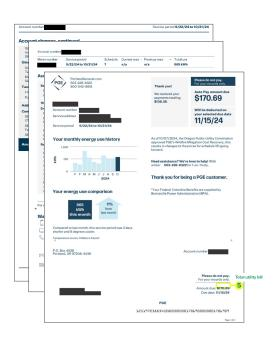
#### 1. Normal utility bill charges

These costs are based on your electricity consumption, taxes, fees, and adjustments—not solar energy production! After signing up for community solar, you will continue to be billed for the amount of electricity you consume every month per its normal schedule.

#### 2. Bill Credits

Monthly discounts that accrue based on the amount of solar energy (kWh) produced through your solar subscription. Bill credits are applied according to a per-kWh rate (\$/kWh) determined by your utility company. Rates can be found in the table below.

Bill Credit Rate	Portland General Electric	Pacific Power	Idaho Power
Tier 1	\$0.11234	\$0.0977	\$0.0848
Tier 2 (residential)	\$0.11234	\$0.0977	-
Tier 2 (non-residential)	\$0.101106	\$0.08793	-



\*Tier 1 bill credit rates are constant for the life of the project. Tier 2 bill credit rates are effective through March 2023 and will escalate 2% each year beginning in April 2023 for residential and non-residential customers.

#### 3. Subscription Fees

Monthly fees that accrue based on the amount of solar energy (kWh) produced through your solar subscription. Subscription fees are applied according to a per-kWh rate (\$/kWh) determined by your Project Manager. Tier 1 subscription fee rates are constant for the life of the project. Tier 2 subscription fee rates will also escalate each year according to the same timing as the bill credit rate.

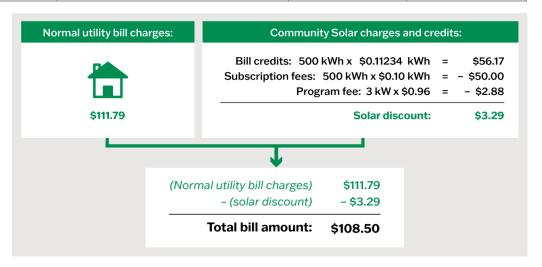
## 4. Program Administration Fees

Monthly fees that recover the costs of administering the Oregon Community Solar Program (\$/kW-AC per month). Some Project Managers may choose to pay these fees on behalf of subscribers, and therefore the subscriber does not pay them directly. Instead, the cost of these fees are included in the customer's subscription fee rate. Low-income customers are exempt from paying all program administration fees. Fees may be updated on an annual basis by a process overseen by the Oregon Public Utility Commission.

All fees paid on a \$/kW-month basis	Portland General Electric	Pacific Power	Idaho Power
<b>Program Administrator Fee</b>	\$0.85	\$0.85	\$0.85
Utility Fee	\$0.11	\$0.20	\$0.48
Total Program Fee	\$0.96	\$1.05	\$1.33

#### 5. Total Utility Bill

Your total electricity bill is calculated by subtracting your solar discounts from your electricity costs and fees. Here is an example:



#### Sample Portland General Electric Utility Bill, front



PortlandGeneral.com 503-228-6322 800-542-8818



#### Thank you!

We received your payments totaling \$138.38.

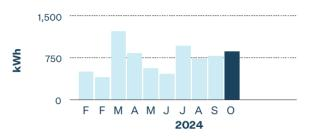
Please do not pay.
For your records only.

Auto Pay amount due \$170.69

Will be deducted on your selected due date

11/15/24

## Your monthly energy use history



As of 10/07/2024, the Oregon Public Utility Commission approved PGE's Wildfire Mitigation Cost Recovery, this results in changes to the prices for schedule 151 going forward.

Need assistance? We're here to help! With winter 503-228-6322 for 1-on-1 help.

## Your energy use comparison



11% from last month

## Thank you for being a PGE customer.

\*Your Federal Columbia Benefits are supplied by Bonneville Power Administration (BPA).

Compared to last month, this service period was 3 days shorter and 8 degrees cooler.

Temperature source: Hillsboro Airport

P.O. Box 4438 Portland, OR 97208-4438 Account number

**Please do not pay.** For your records only.

**Total utility bill** 

Amount due: \$170.69 — Due date: 11/15/24 5

**PGE** 

125197238834028000000170690000001706909

Page 1 of 3

#### Sample Portland General Electric Utility Bill, back

Account number					
Meter number	Service period	Schedule	Current read - Pre	evious read =	Total use
	9/22/24 to 10/21/24	7	n/a n/a	а	865 kWh

## **Account charges**

Balance forward	4.45
Previous amount due 10/15/24	142.83
Payments through 10/22/24	138.38 (CR)
16940 SW Naples Ct	170.69
Energy charges	154.30
Basic Charge	13.00
Energy Use Charge (865.000 kWh x \$0.08814)	76.24
Transmission Charge (865.000 kWh x \$0.00678)	5.86
Distribution Charge (865.000 kWh x \$0.06844)	59.20
Regulatory charges and credits	13.45
102 Federal Columbia River Benefits supplied by BPA (865.000 kWh x \$-0.00679)	5.87 (CR)
105 Regulatory Adjustments (865.000 kWh x \$-0.00039)	0.34 (CR)
109 Energy Efficiency Funding Adj (865.000 kWh x \$0.00788)	6.82
118 Bill Adjustment Cost Recovery	1.88
123 Decoupling Adjustment (865.000 kWh x \$-0.00014)	0.12 (CR)

126 Power Cost Variance Mechanism (865.000 kWh x \$0.0008)	0.69
135 Demand Response (865.000 kWh x \$0.00067)	0.58
136 Community Solar Cost Recovery (865.000 kWh x \$0.00012)	0.10
137 Solar Payment Option Cost Recov (865.000 kWh x \$0.00024)	0.21
145 Boardman Decommissioning Adj (865.000 kWh x \$-0.00048)	0.42(CR)
146 Colstrip Power Plant Oper Life Adj (865.000 kWh x \$0.00403)	3.49
150 Transportation Electrification (865.000 kWh x \$0.00056)	0.48
151 Wildfire Mitigation Costs (417.586 kWh x \$0.00498) for 14 days	2.08
151 Wildfire Mitigation Costs (447.414 kWh x \$0.00356) for 15 days	1.59
152 Extreme Weather & Pandemic Costs (865.000 kWh x \$0.00263)	2.27
φυ.υυ203)	2.21

Normal utility bill charges

Continued on page 3

For a detailed explanation of your account, please visit PortlandGeneral.com/MyAccount.

## Ways to pay

On the PGE app

PortlandGeneral.com

503-228-6322

Oregon Relay (deaf, deaf-blind, hard-of-hearing, speech-disabled): 711

P.O. Box 4438
Portland, OR 97208-4438

Western Union® and CheckFreePay®
To find a nearby location, visit
PortlandGeneral.com/PayInPerson.

#### More to know

Late payment charge

A fee of 2.3% may be applied to past-due bills.

Paying by check

PGE will convert your check to an electronic debit.

**Get help with your bill**For billing questions, call us at **503-228-6322** or visit **PortlandGeneral.com/Help.** For additional

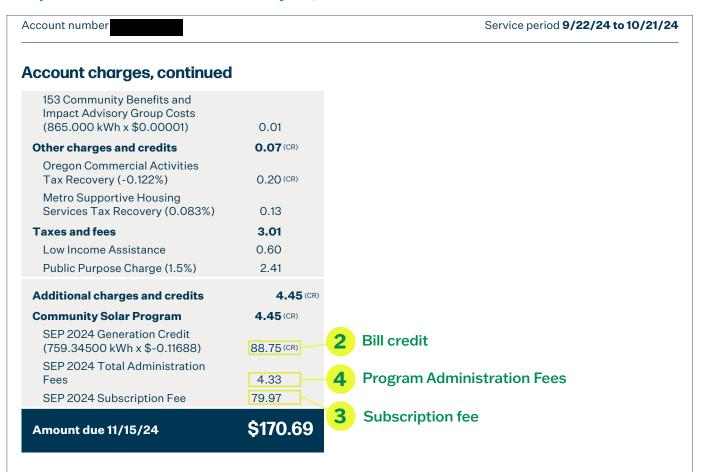
information, call Utility Assistance at 211.

We share with Energy Trust of Oregon

They receive some customer information to design, evaluate and improve service to our customers. For details, visit **PortlandGeneral.com/DataShare**.

Page 2 of 3

#### Sample Portland General Electric Utility Bill, back contd



For a detailed explanation of your account, please visit PortlandGeneral.com/MyAccount.

Page 3 of 3

# **Total Savings**

A customer's overall savings will depend on the subscription fees charged by their Project Manager and their subscription size. To learn more about how this works, please refer to the Oregon Community Program Bill Impact Calculator.

# We support you.

If you have any questions, please feel free to reach out to us at:

OregonCSP.org 1-800-481-0510 info@oregoncsp.org